





FilmTec™ Hypershell™ NF245N-8038/48-FF and FilmTec™ Hypershell™ NF245N-3838/48-FF **Nanofiltration Elements**

Description

FilmTec™ Hypershell™ NF245N-8038/48-FF and FilmTec™ Hypershell™ NF245N-

3838/48-FF Nanofiltration Elements offer an industry-wide unique combination of features:

- 48-mil feed spacer : Designed to treat high-viscosity liquids and improve cleaning effectiveness. Reduces the pressure drop across the pressure vessel.
- Up to 70°C continuous operating temperature capability due to distinct element and membrane design.
- Hypershell[™] technology: A machined polypropylene rigid outer shell providing multiple benefits:
 - Minimization of deformation and channeling, which prevents premature element failure throughout the product lifetime.
 - Improved bypass control compared to mesh wrapped elements, which results in energy savings (see Figure 1), improved processing, and efficient Clean In Place (CIP).
 - Safer and faster loading and unloading of elements due to the rigid Hypershell™ exterior, which does not expand over time.
 - Easy and permanent identification due to laser-etched model names and serial numbers.
- Sanitary element design: All materials of construction are compliant with U.S. Food and Drug Administration regulations for indirect contact with food. It is the responsibility of the user to meet any if there are additional regulatory requirements required for specific applications.
- Robust FilmTec™ NF245 membrane sheet designed to reject organics with a molecular weight above 300 amu while passing monovalent salts.

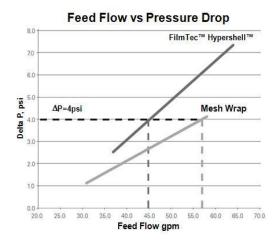


Figure 1: Pressure Drop vs. Feed Flow for Mesh wrap and FilmTec™ Hypershell™ 8038 Elements

Page 1 of 5 Form No. 45-D01071-en, Rev. 7

Description (Cont.)

FilmTec™ Hypershell™ Elements have less exterior bypassing and require approximately 30% less flow than mesh wrap for an equivalent pressure drop. The graph indicates the flow comparison at 4psi ΔP . Energy can be saved by reducing flow.

Typical Properties

Active Area			Minimum ATD OD		
FilmTec™ Specialty Membranes	(ft ²)	(m ²)	Feed Spacer Active Thickness (mil)	(inch)	ATD included
Hypershell™ NF245N-8038/48-FF	275	25.5	48	7.9	No
Hypershell™ NF245N-3838/48-FF	46	4.3	48	3.8	No

Sales specifications may vary as design revisions take place.

Element Dimensions

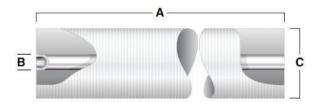


Figure 2: Element Dimensions

		Α		В		С
FilmTec™ Specialty Membranes	(in.)	(mm)	(in.)	(mm)	(in.)	(mm)
Hypershell™ NF245N-8038/48-FF	38	965	1.125 ID	28.58 ID	7.9	201
Hypershell™ NF245N-3838/48-FF	38	965	0.83 ID	21.08 ID	3.8	97

- 1. FilmTec™ Hypershell™ 8-inch elements are designed to fit Schedule 40, 8 inch stainless pipe (nominal 7.98 inch ID).
- 2. FilmTec™ Hypershell™ 4-inch elements are designed to fit Schedule 80, 4 inch stainless pipe (nominal 3.83 inch ID).

Page 2 of 5 Form No. 45-D01071-en, Rev. 7

Operating and Cleaning Limits

Maximum Operating Pressure ^a	800 psig (54.8 bar) at 45°C 400 psig (27.5 bar) at 70°C			
	400 psig (27.3 bai) at 70 C			
Maximum Operating Temperature				
pH 4 – 9	158°F (70°C)			
pH 3 – 10	122°F (50°C)			
pH 2 – 11	95°F (35°C)			
pH Range	pH2 – 11			
Free Chlorine Tolerance	Below Detectable Limits			
Hydrogen Peroxide Limit, Cont. Operation	20 ppm			
Maximum Pressure Drop (ΔP) per element				
Temperature < 50°C	15 psi (0.9 bar)			
Temperature < 70°C	8 psi (0.5 bar)			
Maximum Pressure Drop (ΔP) per vessel				
Temperature < 50°C	60 psi (4.1 bar)			
Temperature < 70°C	30 psi (2.0 bar)			
Maximum Cross-Flow				
FilmTec™ Hypershell™ NF245N-8038/48-FF	80 gpm (18.2 m ³ /h)			
FilmTec™ Hypershell™ NF245N-3838/48-FF	30 gpm (6.8 m ³ /h)			

a. See Figure 3, Maximum allowed temperature and pressure for FilmTec™ Hypershell™ NF245N-8038/48-FF and FilmTec™ Hypershell™ NF245N-3838/48-FF.

Operating Temperature and Pressure Limits

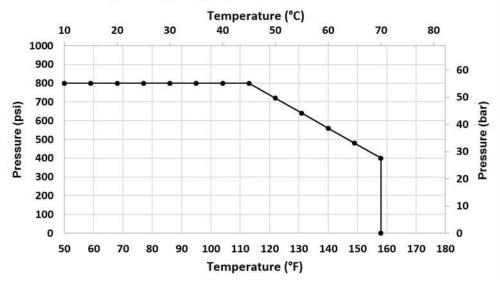


Figure 3: Maximum allowed temperature and pressure for FilmTec™ Hypershell™ NF245N-8038/48-FF and FilmTec™ Hypershell™ NF245N-3838/48-FF

Page 3 of 5 Form No. 45-D01071-en, Rev. 7

Clean in Place (CIP) Parameters

Maximum CIP Pressure	15 to 75 psi (1 to 5 bar)		
Maximum CIP Temperature			
pH1.8 to pH11	122°F (50°C)		
pH1.8 to pH11.2	113°F (45°C)		
pH Range	pH1.8 – 11.2		
Free Chlorine Tolerance	Below Detectable Limits		
Hydrogen Peroxide Limit	1,000 ppm		

- Please refer to <u>DuPont Food Processing and Sanitary Element Cleaning Guide</u> (Form No. 45-D01865-en) for more information.
- Under certain conditions, the presence of free chlorine and other oxidizing agents will cause premature
 membrane failure. DuPont Water Solutions recommends removing residual free chlorine using
 pretreatment, prior to membrane exposure. Please refer to <u>Dechlorinating Feedwater</u> (Form No. 45D01569-en) for more information.

Important Start-Up Information

Normally, new elements are cleaned prior to initial use. The cleaning procedure should be based on the application for which the elements are to be used. If cleaning with formulated agents is not available, an alkaline wash with a wetting agent is recommended prior to initial use. Please refer to FilmTec™ Cleaning Guidelines (Form No. 45-D01696-en) for more information.

Avoid any abrupt pressure or cross flow variations on the spiral elements during start-up, shutdown, cleaning or other sequences to prevent possible membrane damage. During startup, a gradual change from a standstill to operating state is recommended as follows:

- Feed pressure should be increased gradually over a 30-60 second time frame.
- Before initiating cross-flow at high permeate flux conditions (e.g., start-up with high temperature water), the set operating pressure should be maintained for 5-10 minutes.
- Cross-flow velocity at set operating point should be achieved gradually over 15-20 seconds.
- Avoid permeate-side backpressure at all times.

General Information

- · Keep elements moist at all times after initial wetting.
- To prevent biological growth during system shutdowns, it is recommended that elements be immersed in a preservative solution.

Warranty Information

Reference warranty document: DuPont Specialty Membrane Prorated Element Warranty.

Product Stewardship

DuPont has a fundamental concern for all who make, distribute, and use its products, and for the environment in which we live. This concern is the basis for our product stewardship philosophy by which we assess the safety, health, and environmental information on our products and then take appropriate steps to protect employee and public health and our environment. The success of our product stewardship program rests with each and every individual involved with DuPont products—from the initial concept and research, to manufacture, use, sale, disposal, and recycle of each product.

Page 4 of 5 Form No. 45-D01071-en, Rev. 7

Customer Notice

DuPont strongly encourages its customers to review both their manufacturing processes and their applications of DuPont products from the standpoint of human health and environmental quality to ensure that DuPont products are not used in ways for which they are not intended or tested. DuPont personnel are available to answer your questions and to provide reasonable technical support. DuPont product literature, including safety data sheets, should be consulted prior to use of DuPont products. Current safety data sheets are available from DuPont.

Please be aware of the following:

- The use of this product in and of itself does not necessarily guarantee the removal
 of cysts and pathogens from water. Effective cyst and pathogen reduction is
 dependent on the complete system design and on the operation and maintenance
 of the system.
- Any concentrate or permeate obtained from the first hour of operation should be discarded.

Regulatory Note

This product may be subject to drinking water application restrictions in some countries; please check the application status before use and sale.

Have a question? Contact us at:

www.dupont.com/water/contact-us

All information set forth herein is for informational purposes only. This information is general information and may differ from that based on actual conditions. Customer is responsible for determining whether products and the information in this document are appropriate for Customer's use and for ensuring that Customer's workplace and disposal practices are in compliance with applicable laws and other government enactments. The product shown in this literature may not be available for sale and/or available in all geographies where DuPont is represented. The claims made may not have been approved for use in all countries. Please note that physical properties may vary depending on certain conditions and while operating conditions stated in this document are intended to lengthen product lifespan and/or improve product performance, it will ultimately depend on actual circumstances and is in no event a guarantee of achieving any specific results. DuPont assumes no obligation or liability for the information in this document. References to "DuPont" or the "Company" mean the DuPont legal entity selling the products to Customer unless otherwise expressly noted. NO WARRANTIES ARE GIVEN; ALL IMPLIED WARRANTIES OF MERCHANTABILITY OR FITNESS FOR A PARTICULAR PURPOSE ARE EXPRESSLY EXCLUDED. No freedom from infringement of any patent or trademark owned by DuPont or others is to be inferred.

© 2023 DuPont. DuPont™, the DuPont Oval Logo, and all trademarks and service marks denoted with ™, sMor ® are owned by affiliates of DuPont de Nemours Inc., unless otherwise noted.

